TECHNICAL UNIVERSITY OF MOLDOVA



As a manuscript:

CZU: 685.586:621.315.55:620.3(0.43)

MAGARIU NICOLAE

PHYSICO-CHEMICAL PROPERTIES AND MODELS OF SENSORS BASED ON NANOSCALE OXIDE SEMICONDUCTORS

233.01 NANO-MICROELECTRONICS AND OPTOELECTRONICS

Summary of the doctoral thesis in engineering sciences

CHISINAU, 2023

The Ph. D. thesis has been elaborated within Department of "Microelectronics and Biomedical Engineering", Center for Nanotechnologies and Nanosensors at Technical University of Moldova.

Doctoral School of the Technical University of Moldova

Scientific supervisor:

LUPAN Oleg habilitated doctor of engineering, associate professor, Technical

University of Moldova

Official referents

CULIUC Leonid, academician of the Academy of Sciences of Moldova, doctor habilitate of

physical-mathematical sciences, university professor, Institute of Applied

Physics, State University of Moldova.

CARAMAN Mihail, doctor habilitate of physical-mathematical sciences, university professor,

State University of Moldova.

TROFIM Viorel, doctor habilitate of technical sciences, university professor,

Technical University of Moldova.

Composition of the doctoral committee:

Chairman: TRONCIU Vasile, doctor habilitate of physical-mathematical sciences, university professor, Technical University of Moldova

Scientific secretary: RAILEAN Serghei, doctor of engineering, associate professor, Technical

University of Moldova

Member: SIDORENKO Anatolie, academician of the Academy of Sciences of Moldova, doctor habilitate of physical-mathematical sciences, university professor, Institute of Electronic Engineering and Nanotechnologies "D. Ghiţu", Technical University of Moldova.

The defense will take place on <u>28.12.2023</u>, at <u>11:00</u> in the meeting of the Doctoral Commission within the Doctoral School of the Technical University of Moldova (approved by the decision of the Scientific Council of TUM of <u>27.11.2023</u>, protocol no. <u>11</u>), 9/7 Studentilor street, study block no. 3, aud. 3-414, MD – 2068, Chisinau, Republic of Moldova

The doctoral thesis and the abstract can be consulted at the library of the Technical University of Moldova (www.utm.md) and on the ANACEC website (www.cnaa.md).

The summary was sent to 27. November. 2023

Scientific Secretary of the Doctoral Committee

doctor of engineering, associate professor

Scientific supervisor

habilitated doctor of engineering, associate professor

Author MAGARIU Nicolae

© Magariu Nicolae, 2023

RAILEAN Serghei

LUPAN Oleg

RESEARCH CONCEPT GUIDELINES

The actuality of the research. Due to continuous evolution, nanotechnologies have been developed for various application fields and are used from light industry to machinery manufacturing industry for various branches of the world economy, from natural sciences to biomedicine and various applications. Along with the development of technologies, a series of materials and tools were developed and applied, ending up being implemented at the smallest scale, the nanometric scale. Thanks to nanomaterials and structures developed very intensively by the scientific community worldwide, an important area of their application has been reached, which is gas sensor technology. The volume of inventions worldwide for obtaining gas sensors is continuously increasing. In recent years, the budget allocated to studying sensors is increasing from 1.1 billion USD in 2021 to 1.5 billion USD by 2026, because today sensors are used in all areas of world industry. Among the key factors driving the growth of this market include the high demand for gas sensors, we can name the detection of, for example, hydrogen, ethanol and volatile organic compounds (VOCs) which are a class of chemicals that can evaporate at ambient temperature (vapor pressure ≥0.01 kPa at 20°C). VOCs, numbering in the thousands, are ubiquitous in the environment and originate from a variety of natural and anthropogenic sources. VOCs mainly include alkanes, alkenes, aromatic hydrocarbons, esters, ethers, ketones, aldehydes, etc. About 30% of VOCs are toxic and odorous compounds according to Chen et al. (2011) [1]. VOCs can irritate the eyes and upper respiratory system, and short-term exposure can cause headaches, nausea, vomiting, and limb weakness; convulsions, coma and memory loss may occur in some cases. Several types of VOCs are synthetic chemicals with high production volume and are used in household and industrial products, including paints, wood preservation, aerosol sprays, disinfectants, moth repellents, construction, materials and furniture, office equipment (e.g. copiers, printers, markers and correction fluids), hobby supplies, craft materials and in the production of synthetic rubber, resin and polymers, pesticides for which different hydrocarbons are used during production. Due to the fact that several types of VOCs are mutagenic, genotoxic, neurotoxic and carcinogenic, studies have shown that exposure to VOCs increases the risk of developing various dangerous diseases [2]. Tobacco smoke and automobile exhaust contain hundreds of VOC types [2–8]. Thermal processing of food and biomass burning can emit a range of VOCs [4]. It is also known that chlorinated solvents can persist underground in soils and shallow aquifers for decades and pollute groundwater. VOCs can enter underground environments through various pathways, such as: surface discharges (leaking pipes and spills), underground releases (underground tanks), leaking sewer lines. The detection of VOCs in subsurface environments is based on a variety of techniques, but all of them require special attention to limit the loss of volatile compounds during the collection process. A current field where gas and VOC sensors are widely used is biomedicine. Although several studies have reported adverse health effects from exposure to VOCs, assessment of internal body burdens has been challenging due to the lack of appropriate analytical methods. Traditional methods of assessing exposure to VOCs include determining these chemicals in air, particularly indoor air, and calculating the inhalation exposure dose. Such methods involve several assumptions related to exposure scenarios and their associated uncertainties. In recent years, internal dose measurement is recognized as an ideal approach to assess human exposure to VOCs. Human specimens such as respiratory components, blood and urine have been used to quantify internal exposure dose, and traces of VOCs have been found in exhaled breath immediately after exposure. However, breath VOC concentrations decline rapidly after exposure, which may underestimate actual exposure doses. Because VOCs can be released into the blood before reaching organs such as the liver, assessment of their blood concentrations can provide reliable information about exposures. However, collecting blood is an invasive procedure. VOCs have very short half-lives in blood (typically on the order of hours) and can evaporate rapidly into the air during sampling. Blood levels of VOCs may decline rapidly after exposure ceases. The detection of small amounts of acetone vapor allows glucose control to monitor diabetes [3].

Another current worldwide problem is the energy problem, which aims to use alternative energy resources or use ecological fuels. As ecological fuels can be the use of hydrogen and ethanol. Lithium-ion batteries (LIBs) are of increasing interest due to their high potential to provide efficient energy storage and sustainability of the operating environment. This type of batteries are used not only in portable devices such as personal computers, mobile phones and others, but are basic components of electric cars, which are gaining popularity day by day. Today the world market is dominated by lithium-ion based batteries which due to their advantages compared to other battery systems, such as high capacity and specific voltage, lack of memory, low self-discharge and wide operating temperature range. An important role for the use of batteries is safety, and to avoid the occurrence of accidents and fires that can lead to serious consequences, such as the continuous generation of heat and gas leaks, which can ultimately cause damage to materials and ignition of combustible materials, therefore it is necessary to increase the level of safety. The safety of the battery is determined by the materials that are used during production. Thus, the explanation of the electrochemical reactions that occur during the operation process of the batteries, the properties of the materials and the secondary reactions that occur in LIBs is fundamental in the assessment of the safety of the electric battery. The most important factors controlling the reactions inside the battery are voltage and temperature. Thus, obtaining microand nanometer-scale gas sensors to meet the growing demands of the global market also requires new approaches in production technology, as well as obtaining them with improved or even new parameters, and oxide-based nanostructures and nanowires semiconductors are excellent candidates to face these challenges and provide real solutions.

One of the gases that can be eliminated during the operation of electric batteries following the chemical reactions that take place is hydrogen (H₂), and development strategies for the formation of 100% renewable smart cities are unattainable without smart energy systems in which hydrogen, with zero carbon emissions, play a crucial role in mitigating the variability of long-term electricity storage production. As a colorless, odorless, and tasteless flammable gas, hydrogen cannot be detected by the human senses, and therefore other means are needed to detect its presence and quantify its concentration. Rapid and accurate measurement of the concentration of hydrogen gas is essential to warn of the formation of potentially explosive mixtures with air and to help prevent the risk of explosion. That is why there is a need to develop new solid-state sensors and devices based on nanowires that allow the detection of hydrogen even at the lowest concentrations and at high relative humidity. Likewise, hydrogen is considered to be an environmentally friendly fuel as one of six alternative fuels for vehicles and identified as a development of the energy resource market [4], because it is a gas with zero carbon dioxide (CO₂) emissions, which is gas with greenhouse effect (GHG). Therefore, the production, storage and transportation of hydrogen gas becomes very risky and it becomes essential to monitor the concentration level of hydrogen gas to avoid any dangerous situations. In addition to being considered as one of the alternative fuels, hydrogen has a wide range of uses such as in various manufacturing processes such as oil processing and ammonia production. Also, applications in medicine are developing because it possesses therapeutic characteristics, acting as an antioxidant, according to many previous researches, mainly because it selectively eliminates hydroxyl radicals and increases antioxidant enzymes in the human body or the production of electronic devices, and hydrogen is a vital component that functions either as a reactant, as an O₂ scavenger, or as a carrier gas [5]. Thus, it is necessary to analyze hydrogen because its chemical structure allows the elucidation of its reactivity in many manufacturing processes. The strong single bond in the H₂ molecule is easily replaced by equally strong bonds of other elements. This allows hydrogen to form compounds with a wide range of elements, resulting in H₂O, peroxide, hydride, acid, alkali, organic compounds, and many other compounds. The availability of different charges (H⁺, H₀, H) and sizes in various Hcontaining compounds results from the addition or removal of an electron. In most cases, molecular hydrogen acts as a reducing agent (for example: it reacts with non-metals or participates in the process of producing metals, such as molybdenum, tungsten, platinum group metals, germanium). Large-scale applications of hydrogen in production also require the availability of varieties of hydrogen sensors, as the given sensors have several advantages over conventional hydrogen detection methods mentioned above, including their lower cost, smaller size, and more responsive fast. These advantages make them more suitable for portable hydrogen detection and in a wide range of applications. Such sensors are well established for use in industry, where they can be regularly calibrated and operated by trained personnel. However, the emergence of a hydrogen economy provides the impetus to produce low-cost,

low-maintenance, easy-to-install, easy-to-use, and accurate hydrogen sensors suitable for use by untrained individuals in a variety of applications.

The development of sensor models will allow to simulate the sensory properties using modern software. Thus, following the obtained results, it will be possible to anticipate the responses to gases in laboratory conditions and to integrate it more easily in detection systems.

The importance of addressed issue. Nanomaterials and individual oxide structures, such as ZnO, Al₂O₃, CuO/Cu₂O, TiO₂ and ZnO nanowires, have certain disadvantages among which we can mention: low selectivity towards a gas or several compounds, degradation over time is also a disadvantage because there is destruction of the materials used in the production of nanostructures and/or the influence of relative humidity on the sensitivity value [6,7]. The disadvantages listed above have increased efforts to combine all methods of sensor production using today's latest generation technologies. It is known that the sensitivity and selectivity of sensors based on semiconductor oxides are based on such approaches as: control of their morphology, crystallinity, porosity, diameter and effective surface area. The use of the ALD atomic deposition method allowed the possibility of obtaining different types of heterostructures, namely p-n, n-n and n-p [8]. As a result, different sensors can be obtained that can detect different types of gases, from hydrogen to volatile organic compounds (2-propanol, n-butanol, acetone) [8-10]. Different oxides can be deposited by the ALD method, e.g. NiO or different type (p-n) CuO-TiO₂, CuO-ZnO [11,12], thus obtaining structures and heterojunctions with improved or even new sensory properties. Another method that allows to obtain new structures that can detect many gases is to dope during production with various impurities, such as Al, Fe and other metals [11,13] or sputtering with noble metals so the formation of new multilayer structures. Thus, by spraying with different noble metals, depending on the sprayed material, sensors can be obtained that can detect hydrogen, as well as volatile organic compounds [14,15]. The use of polymers also becomes an effective method for improving the sensor properties of ZnO-based structures [13], and combining the synthesis methods from chemical solutions, the ALD method and the use of a polymer layer allows to obtain sensors that can detect volatile organic compounds [16]. The development of ZnO nanowires for rapid hydrogen detection may lead to the design of nanodevices in the near future that can be integrated into electric cars to increase safety and avoid accidents caused by fuel leaks. It is known that a car can burn for only a few minutes, and the availability to prevent such accidents is essential [17].

The purpose and objectives of the research. The doctoral thesis aims: obtaining Au/Al₂O₃/ZnO, Au/TiO₂/CuO/Cu₂O, Au/CuO/Cu₂O/ZnO:Fe structures and ZnO nanowires through cost-effective methods and technologies; identification of nanowires with sensitivity and selectivity to gases: (H₂) and volatile organic compounds (VOCs) (2-propanol and ethanol); obtaining stable sensor structures at relative humidity; detection of the compounds in the composition of electric batteries with the help of elaborated structures; proposing sensor models.

Proposed research objectives

- 1. Research of the sensory properties of the obtained oxide nanomaterials:
- (I) Au/Al₂O₃/ZnO with different aluminum oxide thicknesses;
- (II) Au/TiO₂/CuO/Cu₂O with different copper oxide thicknesses;
- (III) PV/CuO/Cu₂O/ZnO:Fe by PV polymer deposition;
- (IV) ZnO nanowires grown at different post-deposition treatments.
- 2. Determination of the physical-chemical properties of these oxide structures.
- 3. Research of sensory properties over time and at high relative humidity.
- 4. Explanation of gas detection mechanisms and proposal of elaborated sensor models.

Research hypothesis: maintaining the stability of the physico-chemical characteristics over a long period, tuning the sensitivity and selective selectivity, as well as increasing the response to volatile organic compounds (VOCs), H₂ and compounds in the composition of electric batteries of Au/Al₂O₃/ZnO, Au/CuO/Cu₂O/ZnO:Fe, PV/CuO/Cu₂O/ZnO:Fe, Au/TiO₂/CuO/Cu₂O, of hydrothermally treated ZnO nanowires and the development of sensor models from oxide nanomaterials.

Synthesis of research methodology and justification of chosen research methods. The Au/Al₂O₃/ZnO structures with different thicknesses of the aluminum oxide layer (5-18 nm) were obtained by the SCS and ALD methods. Using the metallic copper sputtering method and ALD, Au/CuO/Cu₂O and Au/TiO₂/CuO/Cu₂O structures were obtained. The combination of the SCS method and the sputtering of metallic copper and the deposition of a polymer layer allowed to obtain new structures, Au/CuO/Cu₂O/ZnO:Fe and PV/CuO/Cu₂O/ZnO:Fe, and the use of different post-deposition treatments allowed to obtain different ZnO nanosensors.

With the help of modern equipment, the researches were carried out: SEM, XRD, Raman, TEM, HRTEM, SAED, EDX and XPS to determine the quality and different characteristics of the elaborated structures and nanowires. Density functional theory (DFT) calculations of the structures, by simulating the interaction of gas/VOC molecules with the surface of the structures and nanowires, were performed to model the proposed sensing mechanisms and to know the effects and phenomena occurring at the surface and interface of the obtained structures.

It was demonstrated that sensors for VOC detection can be obtained based on $Au/Al_2O_3/ZnO$ structures. In the case of $Au/Al_2O_3/ZnO$ structures with a thickness of 15 nm of Al_2O_3 , a selective sensor was developed for 2-propanol vapors, and in the case of a thinner film with a thickness of 10 nm of Al_2O_3 , a selective sensor was obtained for the compounds in the composition electric batteries. Thanks to the film of Al_2O_3 , which has stabilizing properties, time-stable sensors were obtained for 2-propanol with a constant response for more than 2 years, and in the case of testing the compound $C_3H_6O_2$ for more than 120 days. In the case of $Au/CuO/Cu_2O$ and $Au/TiO_2/CuO/Cu_2O$ structures, it

has been shown that they are selective for different compounds in the composition of electric batteries. Au/CuO/Cu₂O/ZnO:Fe and PV/CuO/Cu₂O/ZnO:Fe polymer structures are selective to ethanol vapor and H₂. These types of structures allow the detection of ethanol vapor and H₂ even at high relative humidities, and in the case of PV/CuO/Cu₂O/ZnO:Fe structures, the response to H₂ at high relative humidities does not change. The studied zinc oxide nanowires that were obtained proved to be selective to hydrogen vapor even at the lowest concentrations and with the lowest response and recovery times.

The scientific problem of solved research, consists in obtaining sensitive structures and nanowires and selectivity to gases: (H₂), volatile organic compounds (VOC: 2-propanol, and ethanol) and compounds from the composition of electric batteries (C₃H₆O₂, C₄H₁₀O₂ and LiPF₆) stable over time and at high relative humidity.

The theoretical significance consists to develop the physico-chemical mechanisms for the detection of gases, VOCs and compounds from the composition of electrical batteries by the structures obtained based on Au/Al₂O₃/ZnO, Au/CuO/Cu₂O/ZnO:Fe, Au/TiO₂/CuO/Cu₂O and based on treated ZnO nanowires, as well as exemplifying applications for sensing gases and various VOC vapors (2-propanol and ethanol) that are stable over time and responsive to high humidities. The proposed detection mechanisms were supported by functional theory calculations and DFT simulations, which allow to simulate the interaction processes of VOC gases or vapors on the surface of the structures.

Implementation of scientific results. The obtained scientific results were partially used in the educational process, in the elaboration of bachelor's and master's theses at the MIB department, within the UTM. Then, based on the scientific results obtained, a certificate of involvement of the results and an invention patent on the topic of the thesis were obtained.

The applicative value of the thesis consists in the following:

- Obtaining Au/Al₂O₃/ZnO structures with different thicknesses of the aluminum oxide allows sensitive and selective detection of 2-propanol and C₃H₆O₂ with time stability controlled by different thicknesses of the Al₂O₃ film;
- 2. The deposition of the TiO₂ nanolayer over the CuO/Cu₂O structures with different thicknesses of the copper oxide allows changing the selectivity from the LiPF₆ compound to C₄H₁₀O₂ in the composition of electric batteries and increasing the response to C₄H₁₀O₂.
- 3. Obtaining the Au/CuO/Cu₂O/ZnO:Fe structures sensitive to the lowest concentrations of ethanol and C₃H₆O₂, and the deposition of the PV/CuO/Cu₂O/ZnO:Fe polymer layer allows changing the selectivity to H₂ with minimal influence of high relative humidity on their sensory properties;
- 4. Vapor treatment of ZnO nanowires allows increasing the response and selectivity towards H₂ gas;
- 5. The development of sensor models will allow the simulation of results that can be obtained in laboratory conditions and facilitate its integration.

Approval of scientific results. The basic results of the doctoral thesis were presented and discussed at the meetings and seminars of the Center for Nanotechnologies and Nanosensors, of the Department of Microelectronics and Biomedical Engineering, Technical University of Moldova (2017 – 2022); reported, discussed, positively evaluated and presented at 10 international and national scientific conferences, including: International Conference on Nanomaterials: Application & Properties (NAP), 2018 (Zatoka), 2019 (Odesa), Ukraine; International Conference on Nanotechnologies and Biomedical Engineering (ICNBME), 2019, International Conference on Electronics, Communications and Computing (ECCO) 2019, 2021 Chisinau, Moldova. The investigations in the thesis are part of the priority research-development directions of the Republic of Moldova: the "Institutional 45inst-15.817.02.29A" Project - 1 (2015-2019); The "Young Researchers 17-TC-19.80012.50.04A" project - 1 (2019); The "NATO Science for Peace and Security Program (SPS) G5634" project - 1 (2019-2022), State Program Project 2020-2023 20.80009.5007.09,, Development and launch of the series of nanosatellites with research missions from the International Space Station, their monitoring, post-operation and the promotion of space technologies".

Publications related to thesis subject. The main results of the thesis were published in 18 scientific works, namely an invention patent of the Republic of Moldova; 6 peer-reviewed articles in ISI and SCOPUS rated journals of international circulation, including with an impact factor greater than 19 and one as first author; 1 article in JES magazine from the National Register of professional magazines; as well as 10 papers presented and published at National and International Conferences. Total of 35 publications, SCI Hirsch index= 8. Number of international citations > 160 (according to SCOPUS).

The volume and structure of the thesis. The thesis consists of an introduction, four chapters, general conclusions and recommendations, a bibliography of 421 titles and 5 appendices. Contains 118 pages of basic text, 57 figures and 4 tables.

Keywords: zinc oxide, aluminum oxide, copper oxide, nanotechnologies, structures, electrolytes, gas sensors, batteries, semiconductors.

THESIS CONTENT

The **introduction** describing the actuality and importance of the research topic presents a current level analysis of the importance of the research being carried out for the detection of volatile organic compounds (VOCs), the need to develop alternative energy sources and the description of compounds that can be used as alternative energy resources and sensors for them. The purpose and objectives of the thesis are presented, the main theses submitted for support.

In the **first Chapter**, different methods and techniques for obtaining structures and nanowires based on semiconductor oxides are presented, which are the materials used and the steps. A synthesis

of the fields of application of different structures and nanowires as sensors, which can detect volatile organic compounds and those in the composition of electric batteries, is performed. It presents the materials that can be used in the production of cathodes and anodes in electric batteries, as well as the compounds that are used in electric batteries and necessitz in sensors for safety. Some calculations and software for developing sensor models are presented.

In **Chapter 2**, the methods for obtaining oxides and the equipment used to characterize the properties of structures and nanowires based on semiconductor oxides are described; growth of TiO₂ and Al₂O₃ films by the atomic layer deposition method, as well as CuO/Cu₂O by sputtering and oxidation; deposition of ZnO nanostructured films using the chemical synthesis method from SCS solutions by doping with various impurities such as Fe and others; obtaining nanowires through different solution and various regimes of post-growth treatments.

In **Chapter 3**, the results obtained from studying the properties for sensory applications of the Au/Al₂O₃/ZnO and Au/TiO₂/CuO/Cu₂O structures are presented, where they were studied against volatile organic compounds (VOCs) and those from the composition of electric batteries where the achievements of different types of sensors are demonstrated.

The ALD-deposited and heat-treated Al₂O₃/ZnO structures were examined with TEM to determine the layer thickness for the amorphous Al₂O₃ coatings ranging from 5 to 18 nm. The samples with the thickness of 5, 7, 10, 12, 15, 18 nm were obtained by the ALD method after 50, 70, 100, 120, 150, and 180 deposition cycles, respectively (Figure 1), and then they were subjected to thermal treatment at 620 °C for 40 minutes. The ZnO nanostructures show high crystallinity, which allows the distinct identification of the interface between the amorphous and crystalline components of Al₂O₃ and ZnO, but also precise measurements of the thickness of the amorphous Al₂O₃ shell. High-resolution TEM and HRTEM micrographs are shown for representative Al₂O₃/ZnO structures with 7 and 18 nm of Al₂O₃ in Figure 1a,b before and after heat treatment at 620 °C for 40 min, highlighting the (0001) lattice planes of ZnO coated with the ultrathin layer of Al₂O₃.

Chemical analysis by an EDXS line scan recorded on an Al₂O₃/ZnO structure is shown in Figure 1c. In the given figure, the homogeneity of the aluminum oxide coating around the nanostructure is confirmed. HRTEM analysis as well as extensive selected area electron diffraction experiments (Figure 3.1d) indicate the resistance to crystallization of the amorphous oxide at temperatures up to 620 °C, given the absence of reflections from a second nanocrystalline phase. However, no significant changes were observed in the thickness or homogeneity of the layers after heat treatment. To determine the reliability of the ALD process aiming to deposit 5-18 nm Al₂O₃ layers, the measured film thicknesses are statistically evaluated and compared to the diameter of the ZnO nanostructure (Figure 3.1e) and the targeted thickness in Figure 3.1f. As expected, the scatterplots demonstrate little variation in the Al₂O₃ film thicknesses compared to the ZnO diameter.

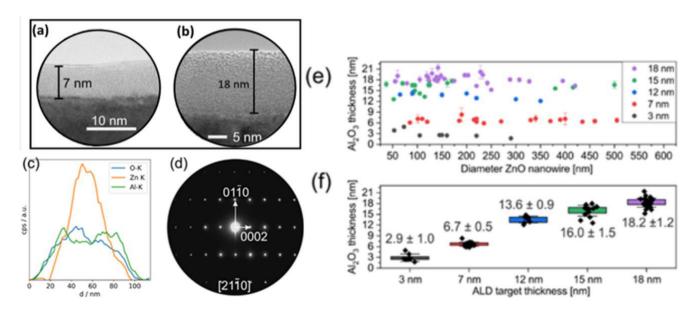


Fig. 1. TEM images of Al₂O₃/ZnO structures coated with 7 and 18 nm of aluminum oxide. HRTEM micrographs show Al₂O₃/ZnO structures before (a) and after (b) heat treatment at 620 °C. (c) Chemical analysis by scanning EDXS lines on a heterostructure. (d) Electron diffraction pattern of Al₂O₃/ZnO structure showing only reflections attributed to ZnO. (e) Scatterplot of measured Al₂O₃ coating thickness versus ZnO diameter for different ALD processes and (f) box plots summarizing the average values of Al₂O₃ thickness versus target thickness.

Figure 2 shows the SEM images of the Al₂O₃/ZnO heterostructures coated using aluminum oxide with a thickness of 15 nm and subsequently thermal annealing at 620 °C for 40 min in ambient air. Figure 2a shows films formed by interconnected columns that are merged over the entire surface, where they form favorable pathways for the flow of electrical current through such samples. From Figures 2b and 2c, we measured the average diameter (D) of the crystallites, which is about 300 nm. Standard deviation of the grain diameter distribution was reported in our previous works [18,19]. Our current SEM measurements display the columnar shape of the nanostructures, see Figure 2, which compares well with the cross-section micrographs of the columnar films reported previously [19]. Due to the highly tilted columns, which form a very rough surface structure, the non-polar side facets are exposed to a large extent, acting as adsorption centers/sites for the VOC molecules during the sensor investigations. One of those active facets is the non-polar (1010) surface, which has been extensively studied for gas sensing applications [20,21].




Fig. 2. SEM images at: (a) low magnifications; and (b,c) high-magnification SEM images of Al_2O_3/ZnO thin films containing a 15-nm-thick Al_2O_3 nano-layer subjected to post-deposition heat treatment at 620 °C for 40 min.

X-ray diffraction (XRD) analysis was performed to investigate the crystalline film texture of the columnar Al_2O_3/ZnO heterostructures grown by combining the SCS and ALD approaches. The XRD patterns in the 2θ angular range between 20 and 80° for the ZnO based on PDF #36-1451, ZnO film and Al_2O_3/ZnO heterostructure sample with a coating thickness of 15 nm after thermal annealing at 620° C for 40° min are presented in Figure 3. Significant hkil reflections correspond to the $(10\overline{10})$, (0002), $(10\overline{11})$, $(10\overline{12})$, $(11\overline{20})$, $(10\overline{13})$, $(11\overline{22})$ and $(20\overline{21})$ lattice planes of ZnO (pdf #36-1452, Zincite syn) at the 2θ values of 31.7° , 34.3° , 36.2° , 47.5° , 56.6° , 62.65° , 67.9° and 69.1° , respectively. No reflections associated with crystalline Al_2O_3 phases were detected in our experiments. By comparing the intensity distribution of the ZnO reflections in our samples with reference to XRD powder patterns of ZnO, we found that the increased intensity of the 0002° reflections indicates certain crystalline texture in the film, suggesting that a high fraction of columnar ZnO grows along the c-axis direction parallel to the film surface.

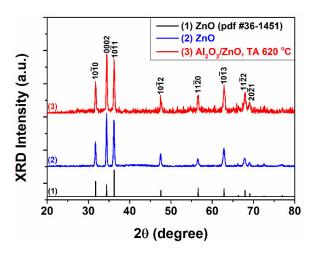


Fig. 3 XRD patterns of the: ZnO based on PDF #36-1451 (curve 1); ZnO (curve 2); and Al₂O₃/ZnO structures containing a nano-layer of Al₂O₃ with a thickness of 15 nm (curve 3).

The room temperature micro-Raman spectrum of the Al_2O_3/ZnO heterostructures with an Al_2O_3 thickness of 15 nm after thermal treatment at 620 °C for 40 min is shown in Figure 4. The high-intensity peaks at 100 and 437 cm⁻¹ can be attributed to the $E_{2(low)}$ and $E_{2(high)}$ modes of ZnO, accordingly [22,23]. Additional peaks at 210, 331, 384, 407, 570 and 580 cm⁻¹ can be assigned to the $2E_{2(low)}$ second-order mode $E_{2(low)}$ - $E_{2(high)}$, multiphonon scattering, $A_1(TO)$, $E_1(TO)$, $A_1(LO)$ and $E_1(LO)$ (superposition) modes of ZnO, respectively [18,23,24]. The Raman spectrum of the Al_2O_3/ZnO heterostructures after thermally annealing the columnar ZnO samples at 550 and 650 °C and coating them with a nano-layer of Al_2O_3 with a thickness of 7 nm and further thermal treatment at 620 °C for 40 min, is presented in Figure 4b. No peaks associated with crystalline Al_2O_3 phases were detected, indicating that the exposed nanomaterial is an amorphous aluminum oxide layer.

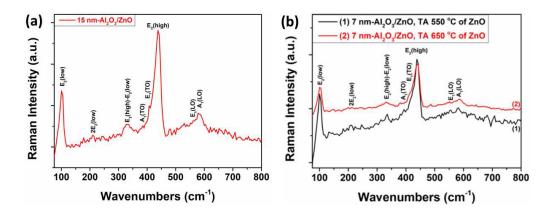


Fig. 4. (a) Room temperature micro-Raman spectrum of the annealed Al_2O_3/ZnO heterostructures containing a nano-layer of Al_2O_3 with a thickness of 15 nm. (b) Micro-Raman spectrum of the Al_2O_3/ZnO structures after thermal annealing of the ZnO underlayer at 550 °C (curve 1) and 650 °C (curve 2) followed by thermal annealing at 620 °C for 40 min of the Al_2O_3 nano overlayer with a thickness of 7 nm.

The sensing performances of the $Au/Al_2O_3/ZnO$ heterostructures with the varying thicknesses of the Al_2O_3 layer ranging from 5-18 nm were investigated for several gases, including hydrogen, n-butanol, 2-propanol, ethanol, acetone and ammonia, at an operating/working temperature of 350 $^{\rm o}$ C, as reported in Figure 5(a). The measured gas response values indicate that 12-15 nm of Al_2O_3 in the top layer leads to the highest response and largest selectivity towards 2-propanol vapor. The lowest response value to 2-propanol is 284%, which was measured for the sensor containing an Al_2O_3 coating layer with a thickness of just 5 nm, whereas the highest response to 2-propanol, in the order of 2000%, is achieved for the sensor containing an aluminum oxide layer with a thickness of 15 nm.

The same has been studied the influence of relative humidity on the 2-propanol response value at the operating temperature of 350 °C for ZnO films and Al₂O₃/ZnO heterostructures containing a nano-layer of Al₂O₃ with a thickness of 15 nm and are shown in Figure 6b, from which it can be seen that the Al₂O₃ layer over the ZnO films has a protective effect against the relative humidity compared to the ZnO films without Al₂O₃. Figure 5b also shows the response to other gases, such as hydrogen and ethanol, which can be detected at an OPT temperature as low as 200 °C, whereas the response to acetone vapors appears only at an OPT temperature of 250 °C. Figure 5c provides evidence that the dynamic response curves of the sensor recover completely at the operating temperature of 350 °C after stopping the flow of each of the tested gases, i.e., hydrogen, ethanol, 2-propanol, n-butanol, and acetone, with a concentration each of 100 ppm.

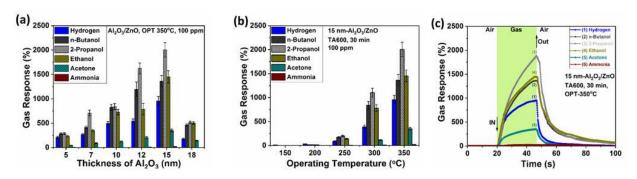


Fig. 5 (a) Gas response versus thickness of Al₂O₃ overlayer (5, 7, 10, 12, 15, 18 nm) on ZnO films. (b) Gas response versus operating temperatures, and (c) dynamic response of the Au/Al₂O₃/ZnO sample set containing a nano-layer of Al₂O₃ with a thickness of 15 nm.

Au/Al₂O₃/ZnO structures with a thickness of 15 nm of the top Al₂O₃ layer were measured several times over two years, and Figure 6a shows that the response is the same even after a long period of time, which is quite important for gas sensors. For thicker coatings, the gas response values decrease drastically, since 15 nm is the maximum thickness of the top Al₂O₃ layer which still allows the ZnO underlayer of the heterojunction to participate in the sensing mechanism to 2-propanol [25]. An explanation of the influence of Al₂O₃ layer thickness on the response value change can be explained by the initial resistance of the Au/Al₂O₃/ZnO heterostructure. Thus, Figure 6c, which shows the initial resistance of the Au/Al₂O₃/ZnO heterostructure depending on the thickness of the Al₂O₃ layer, shows that as the thickness of the aluminum oxide layer increases, the initial resistance of the heterostructure also increases. The lowest resistance was obtained to the top layer with a thickness of 5 nm, and the highest resistance to the layer with a thickness of 18 nm. When exposed to 2-propanol vapor, different responses are observed depending on the thickness of the Al₂O₃ layer. The highest response was obtained at a thickness of 15 nm. Sensors with smaller thicknesses have smaller

responses, and at a thickness of 18 nm the same is a smaller response, respectively the optimal thickness is 15 nm. From the experimental data the gas response has *n*-type semiconductor oxide behavior, which assumes that the resistance to gas exposure decreases [26]. At a thickness of 5 nm, the resistance of structure with aluminum oxide is the lowest, which means that we have a smaller number of electrons that can participate in the detection of 2-propanol vapors [26]. As the thickness of the aluminum oxide increases, so does the number of electrons involved in detecting 2-propanol vapor. At thickness of 18 nm is the highest resistance, but the response is lower, this may be due to the fact that the tunnel life of the load carriers is longer compared to the smaller thicknesses [26]. Due to the higher number of load carriers and the shorter tunneling time, the thickness of 15 nm of the Al₂O₃ layer is optimal and at this given thickness the best 2-propanol vapor detection properties were found [25].

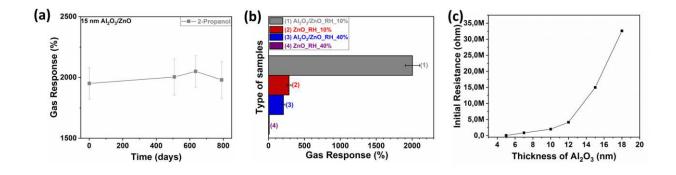


Fig. 6. (a) Variation of the gas response to 2-propanol vapors over time for the Au/15nm- Al_2O_3/ZnO structures. (b) The influence of relative humidity to 2-propanol response at different relative humidities of the ZnO films and Al_2O_3/ZnO structures. (c) Initial resistance of the $Au/Al_2O_3/ZnO$ heterostructure depending on the thickness of the Al_2O_3 layer.

The mechanisms for detecting structures based on semiconductor oxides are based on the physico-chemical effects occurring on its surface.

Aluminum oxide (Al₂O₃), which is known for its excellent surface passivation properties [27], with a number of forbidden band lengths, depending on the particular metastable polymorph, including γ , η , δ , θ and χ [28]. Zou et al. [29] demonstrated that the amorphous aluminum oxide coating alters the conductivity of the mAl₂O₃/WO₃ composite heterostructure, which raises the number of catalytic reactions that take place on the surface, where oxygen species O²⁻, O₂₋ and O⁻ are adsorbed [29–31].

Previous reports show that Al₂O₃ dissociates according to the following relation:

$$2Al_2O_3 \to 4Al^{3+} + 4O + O_2 + 6e^- \tag{3.1}$$

The Al₂O₃ and ZnO oxide phases of the heterostructure were deposited by combining the SCS approach with the ALD method respectively. The interface region or junction formed between these

two semiconducting oxides plays an important role in the gas detection mechanism. The adsorption of atmospheric oxygen, on the surface of the heterojunction leads to a transfer of electrons from the conduction band to the different oxygen species (O⁻², O⁻, O₂⁻) formed at the surface [34]. Removing these oxygen species leads to the onset of spatial charge at the surface of the heterojunction. Exposing our heterostructures to the VOCs and inorganic gases trigger various surface reactions, leading to the dehydrogenation and the formation of various oxygen species. The commonly accepted [35] mechanism for the detection of gases and VOCs using zinc oxide (ZnO)-based devices, involves adsorption and desorption reactions causing the formation of oxygen (O²⁻) following the extraction of an electron, e-from the semiconducting oxide. This process can be represented as follows [35]:

$$O_{2(gas)} + e^- \rightarrow O_{2(ads)} + e^- \rightarrow O_{2(ads)}^-.$$
 (3.2)

The oxygen species O(ads) that form on the surface of oxide when the sensor is exposed to air interact with the applied C_3H_8O vapor according to the relation:

$$C_3H_8O + 9O_{(ads)}^- \to 4H_2O + 3CO_2 + 9e^-$$
 (3.3)

We can see in equation (3.3) that the number of electrons increase in the accumulation layer after H_2O and CO_2 are formed, which also increases the electric current that can be detected by the structure [23].

Al₂O₃ dissociates into Al³⁺, oxygen species and free electrons, which catalyse efficiently the dehydrogenation reactions on the heterostructures surface and are responsible for the high response to 2-propanol gas, as mentioned by Zou et al. [29].

The Au/Al₂O₃/ZnO structures were tested for volatile compounds in electric batteries.

Figure 7a shows the gas response of the $Au/Al_2O_3/ZnO$ sample to $C_3H_6O_2$, $C_4H_{10}O_2$, E1 and LP30 (100 ppm) for different thicknesses of 5, 7, 10, 12, 15 nm of the Al_2O_3 films at an operating temperature of 350 °C. The selectivity for $C_3H_6O_2$ is achieved for all thicknesses of the Al_2O_3 layer, with the sample containing the 10 nm layer generally showing the highest response of ~25.19%.

Figure 7b indcates that the operating temperature has a strong impact on the gas response, which increases with temperature for 100 ppm of $C_3H_6O_2$, $C_4H_{10}O_2$, E1 and LP30.

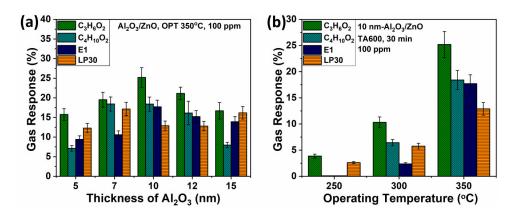


Fig. 7 (a) Gas response versus different thickness of 5, 7, 10, 12, 15 nm of the Al₂O₃ overlayer. (b) Gas response versus operating temperatures of the Au/Al₂O₃/ZnO sample set containing the 10 nm overlayer of Al₂O₃ after thermally annealing (TA) at 600 °C for 30 min.

At an operating temperature of 250 °C, there is only response for $C_3H_6O_2$ and LP30 vapors with values of ~ 4% and ~ 2.5%, respectively. However, by raising the operating temperature to 300 °C, a response occurs for all vapors with evident selectivity for $C_3H_6O_2$ with a value of ~10.31%, and for $C_4H_{10}O_2$ with a value of ~6.43%. By elevating the operating temperature by 50 °C, up to the value of 350 °C, we found that the response to all vapors increases further, while the selectivity remains the same for the $C_3H_6O_2$ vapor.

The selectivity and response to $C_3H_6O_2$ vapor was characterized at a concentration of 100 ppm, which showed the highest response for the Au/Al₂O₃/ZnO heterostructured layers with a thickness of 10 nm for the Al₂O₃ overlayer. Subsequently, gas response measurements were performed at different concentrations of $C_3H_6O_2$ vapor (1, 5, 10, 100, 500 and 1000 ppm), which are reported in Figure 8a. The highest response of ~58% was detected at a vapor concentration of 5 ppm of $C_3H_6O_2$. Increasing the concentration of the $C_3H_6O_2$ vapor decreases the gas response, with a value of only ~24% at the highest concentration of 1000 ppm. It can be explained by the saturation of the surface with adsorbed species. Figure 8b illustrates the dynamic response to $C_3H_6O_2$ vapor of different concentrations from which the times of response and times of recovery were calculated. The response times τ_r are 21.74, 21.91 and 10.29 s, and the recovery times τ_d are >50.20, >50, and 23.83 s for the vapor concentrations of 5, 10 and 100 ppm, respectively. Figure 8b also shows that at the concentrations of 5 and 10 ppm, there is a partial recovery, but at the concentration of 100 ppm there is a total recovery after the supply of the target vapors has been stopped. Figure 8c shows the variation of the response to 5 ppm of $C_3H_6O_2$ vapor over time for the sample containing the 10 nm overlayer of Al₂O₃, where we can observe that the response remains essentially constant.

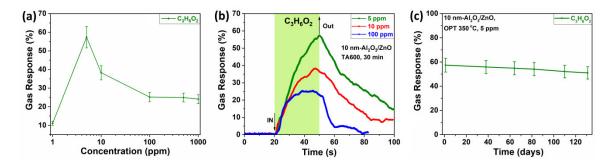


Fig. 8. (a) Response to different concentrations of $C_3H_6O_2$ of the Au/Al₂O₃/ZnO samples set with a thickness of 10 nm of the Al₂O₃ overlayer thermally annealled (TA) at 600 °C for 30 min.

(b) Dynamic response to concentrations of 5, 10 and 100 ppm of the Au/Al₂O₃/ZnO sample set with a thickness of 10 nm of the Al₂O₃ overlayer thermally annealed (TA) at 600 °C for 30 min.

(c) Variation of the gas response to 5 ppm of $C_3H_6O_2$ vapors over time for the sample containing the 10 nm overlayer of Al₂O₃.

The detection mechanism for volatile compounds in electric batteries is proposed as follows.

Heterojunctions based on metal oxides can lead to new properties, such as improved sensitivity and selectivity, as reported in previous studies [18,36]. One of the main reasons for this behavior is the interface or junction between two semiconductor metal oxides, which plays an important role in gas detection, due to the adsorption of atmospheric oxygen at the heterojunction surface. In the case of zinc oxide (ZnO) structures, this leads to the transfer of electrons from the oxide surfaces to a certain oxygen species (O^{2-}, O^-, O_2^-) formed on the surface [36,37], according to the reaction:

$$O_{2(gas)} + e^- \rightarrow O_{2(ads)} + e^- \rightarrow O_{2(ads)}^-.$$
 (3.4)

In the case of aluminum oxide (Al_2O_3) , dissociation [32,33] can occur according to the equation:

$$2Al_2O_3 \to 4Al^{3+} + 4O + O_2 + 6e^- \tag{3.5}$$

Upon exposure to 1,3-dioxolane gas, due to the presence of oxygen species on the surface, a low-conductivity depletion region is formed on the surface, and as a result, the current channels in the $Au/Al_2O_3/ZnO$ structure are narrowed. Thus, dioxolane molecules can interact with surface oxygen ions. The given process can be described using the following chemical reaction [38,39]:

$$C_3H_6O_2 + 7O_{(ads)}^- \to 3H_2O + 3CO_2 + 7e^-$$
 (3.6)

Reaction (3.6) shows that a rise in the number of electrons leads to an increase in the electric current flowing through the heterojunction, explaining the large sensitivity obtained for $C_3H_6O_2$ vapor.

The high selectivity towards 1,3-dioxolane of the Au/Al₂O₃/ZnO heterostructure with a 10 nm thick aluminum oxide layer can also be explained by the Debye length effect for ZnO [40–42], which can is calculated:

$$\lambda_D = \sqrt{\frac{\varepsilon kT}{q^2 n_c}} \tag{3.7}$$

where ε , k, T, q, and n_c are the static dielectric constant, Boltzmann constant, absolute temperature, electric charge, and charge carrier concentration, respectively.

The Debye length for *n*-type semiconductors can be controlled by the concentration of donors within the lattice. The Al³⁺ ions, obtained in equation (3) allow the control of the Debye length for ZnO [43]. We found that 10 nm of thickness of aluminum oxide (Al₂O₃) is equal to the Debye length, leading to an electron-depleted region with a strong change in resistance when the gas mixture is applied, resulting in a high response. For thicknesses of aluminum oxide larger than 10 nm, the Debye length changes, which reduces the region depleted of electrons and the electrical resistance and the response to the gases.

The high selectivity of the $Au/Al_2O_3/ZnO$ heterostructure for 1,3-dioxolanes can be rationalized as follows:

The Debye length only becomes equal to the thickness of Al₂O₃, when the latter has 10 nm, which allows the formation of a large electron depletion region, resulting in a high selectivity towards 1,3-dioxolanes [44].




Fig 9. SEM images of the: (a) nanocrystallite CuO/Cu₂O samples; and (b) TiO₂/CuO/Cu₂O structures with thickness of the CuO layer of 10 nm (Cu10). (c) Micro-Raman spectra of thin nanocrystalline layers of (1) TiO₂/CuO structures (Cu10), (2) CuO/Cu₂O films (Cu10) and (3) TiO₂ layer.

Figure 9a presents the SEM micrograph of the nano-crystalline Au/CuO/Cu₂O specimens with a thickness of 10 nm (sample set labeled as Cu10) grown on a glass substrate using a reproducible ALD/sputtering/annealing approach [45], followed by thermal annealing at 420 °C for 30 min in air. The layered thin films adhere strongly to the microscopic glass substrates and appear with a morphology of films composed of nano-crystallites. Figure 9b presents the SEM images of the Au/TiO₂/CuO/Cu₂O heterostructures, which reveal that the nano-crystallites shown in Figure 9a are coated with a layer of TiO₂, consisting of nano-granules/dots.

Micro-Raman spectroscopy was conducted to determine the chemical composition of the sensor materials and to study the lattice dynamics (electron–phonon interaction) of the CuO/Cu₂O and TiO₂/CuO nanomaterials at the nanoscale. The micro-Raman spectra were obtained at room temperature in the range 100–1000 cm⁻¹ for the TiO₂/CuO, CuO/Cu₂O and TiO₂ nanomaterials, as shown in Figure 9c. The copper oxide films (Cu10) (curve 2) exhibit both the CuO tenorite phase and the Cu₂O cuprite phase (marked with an asterisk "*"), but in the TiO₂/CuO heterostructures (Cu10) (curve 1) the cuprite phase vanishes since the CuO/Cu₂O layer has a thickness of only 10 nm (Cu10). After the deposition of the TiO₂ layer, the heterostructures undergo another annealing process that transforms the cuprite phase into the tenorite phase [46].

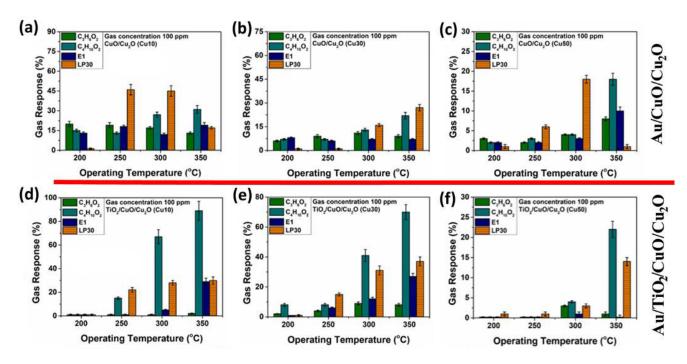


Fig. 10. Gas response (to $C_3H_6O_2$, $C_4H_{10}O_2$, E1 and LP30) versus operating temperatures for: (a, b, c) Au/CuO/Cu₂O samples and (d, e, f) Au/TiO₂/CuO/Cu₂O samples with different thicknesses of 10 nm (Cu10), 30 nm (Cu30) and 50 nm (Cu50).

Figure 10 shows the response of CuO/Cu₂O (Figure 10a,b,c) and TiO₂/CuO/Cu₂O samples (Figure 10 d,e,f) with thicknesses of 10 nm (Cu10), 30 nm (Cu30) and 50 nm (Cu50) to 100 ppm of $C_3H_6O_2$, $C_4H_{10}O_2$, E1 and LP30 as a function of operating temperatures. Figures 10a,b,c show that all thicknesses of the Au/CuO/Cu₂O samples respond to all gases, with a higher selectivity towards LP30, especially for Au/CuO/Cu₂O specimens with 10 nm thickness (Cu10) at OPTs 250 °C - 300 °C with responses of ~46%, and ~45%, respectively. For the Au/TiO₂/CuO/Cu₂O samples (Figures 10d,e,f), the selectivity changes to $C_4H_{10}O_2$ with the highest responses observed at operating temperatures of 300 and 350 °C. At 300 °C, the response values are ~67 %, ~41 % and ~4 % for Cu10, Cu30 and Cu50, respectively, while at 350 °C, the response values are ~89 %, ~70 % and ~22 % for the same samples.

Chapter 4 is based on the development and study of PV/CuO/Cu₂O/ZnO:Fe structures and ZnO nanowires hydrothermally treated for sensing vapor from electric battery electrolytes, ethanol and hydrogen gas at different concentrations and relative humidities.

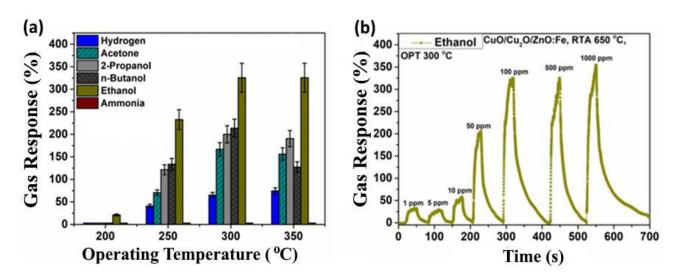


Fig. 11. (a) The dependence of the gas response (to hydrogen, acetone, 2-propanol, n-butanol, ethanol and ammonia) versus operating temperature of the Au/CuO/Cu₂O/ZnO:Fe structures with RTA 650 °C. (b) Dynamic response to ethanol vapors at different concentrations (1, 5, 10, 50, 100, 500 and 1000 ppm) of the Au/CuO/Cu₂O/ZnO:Fe heterostructures with RTA treatment at 650 °C.

Figure 11a indicates that from all used operating temperatures, i.e., 200 °C, 250 °C, 300 °C and 350 °C, the optimum operating temperature is 300 °C or 350 °C. The response to ethanol vapours at these operating temperatures is $\sim 21\%$, $\sim 232\%$, $\sim 325\%$ and 325%, respectively. The response is type-p

because the resistance of the heterojunctions at the time of the test gas application is increased. Figure 11b presents the dynamic response to ethanol vapours at different concentrations at OPT 300 °C for the Au/CuO/Cu₂O/ZnO:Fe heterostructures with RTA at 650 °C. It can seen that at low concentrations of 1 and 5 ppm the response is quite high with \sim 30%. It is increasing with the increase in concentration. The respective gas responses at 10, 50, 100, 500 and 1000 ppm, are: \sim 57%, \sim 204%, \sim 322%, \sim 324% and \sim 355%, respectively.

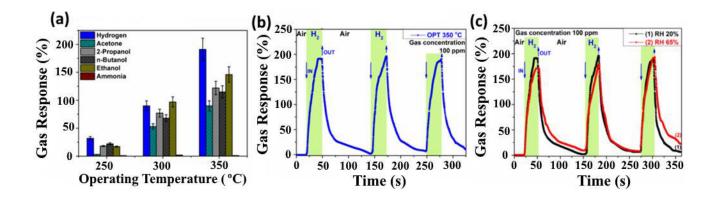


Fig. 12. (a) The gas response dependences (to hydrogen, acetone, 2-propanol, n-butanol, ethanol and ammonia) versus operating temperature of the Au/CuO/Cu₂O/ZnO:Fe structures coated with PV3D3 annealed RTA 650 °C. (b) Dynamic response to hydrogen gas at OPT 350 °C of the Au/CuO/Cu₂O/ZnO:Fe heterostructures coated with PV3D3. (c) Dynamic response to hydrogen gas with 100 ppm concentration at different relative humidity of the Au/CuO/Cu₂O/ZnO:Fe heterostructures coated with PV3D3 at OPT 350 °C, sample annealed RTA at 650 °C.

Figure 12a shows that after the deposition of the PV polymer layer over the CuO/Cu₂O/ZnO:Fe structures, hydrogen selective sensors were obtained at all operating temperatures. The hydrogen responses at operating temperatures (250 °C, 300 °C and 350 °C) are \sim 32%, \sim 90% and 191%, respectively. Figure 12b shows the dynamic response to hydrogen at the operating temperature of 350 °C for PV polymer coated Au/CuO/Cu₂O/ZnO:Fe structures. From this graph, it can be seen that for all types of structures coated with PV polymer the response to hydrogen is \approx 200%. The results confirm fairly good repeatability and full recovery of the response after turning off the test gas at each pulse. Figure 13c shows the response to hydrogen with the concentration of 100 ppm at different relative humidities, where we observe that the response remains unchanged.

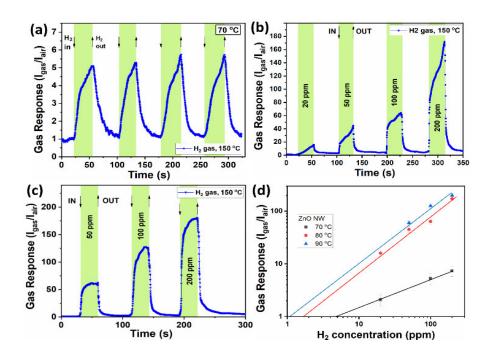


Fig. 13. (a) Dynamic gas response at 150 °C of individual ZnO nanowire synthesized at 70 °C to multiple exposures of H_2 gas with 100 ppm, as well as to different concentrations of hydrogen gas for a single ZnO nanowire synthesized at: (b) 80 °C and (c) 90 °C. (d) Dependence of gas response on gas H_2 concentration at 150 °C for individual ZnO nanowire synthesized at 70 °C, 80 °C and 90 °C, respectively.

In Figure 13, the dynamic gas response at 150°C of individual ZnO nanowire NW synthesized at 70 °C to multiple exposures of H₂ gas with 100 ppm is presented. Here, the good repeatability of the fabricated sensors is demonstrated. The residual standard deviation of the gas response for all samples is limited to 10%. In Figures 13a and 13b the dynamic response to H₂ gas with different concentrations at an operating temperature of 150°C for individual ZnO nanowire synthesized at 80°C and 90°C is presented. A complete recovery of the signal to the starting electrical baseline after evacuating the H₂ gas from the testing chamber is observed. This is very important for real-time application in monitoring of hydrogen gas concentrations. The response time and recovery times for detecting 100 ppm H₂ gas is 26 s and 35 s for nanowire grown at 70 °C, 21 s and 20 s for nanowire grown at 80°C, 17 s and 16 s for nanowire grown at 90°C. Therefore, Figures 13a-c indicate that nanowires grown at higher temperatures have a faster saturation of the gas response and a faster recovery of the signal in comparison to samples ECD at lower temperature.

Figure 13d shows the gas response value versus hydrogen gas concentration at 150 °C for individual ZnO nanowire synthesized at 70°C, 80°C and 90°C, demonstrating a power law dependence of gas response on hydrogen concentration. [43] The $I_{\rm gas}/I_{\rm air}$ >1.2 criterion was used to determine the lower detection limit (LDL) of the nanosensor. [42] For nanowires grown at 70°C, 80°C and 90°C the

estimated LDL value is ~5 ppm, ~1.8 ppm and ~1.1 ppm, respectively. Overall, the presented results show that the use of ZnO nanowire grown at the higher temperatures, especially at 90°C, are preferable to fabricate gas nanosensors with higher performances, including gas response, response/recovery time and lowest detection limit. Hydrothermally treated ZnO nanowires showed a higher gas response and a faster recovery, as well as better performances as reported in our works [48].

Next, the methodology for creating a PSpice model of a gas sensor as realistic as possible is presented. To describe the gas sensor we will use the analytical model based on physical processes and some experimental data obtained in the laboratory on developed structures of semiconducting oxides. For this it is necessary that the sensor we want to simulate meets certain requirements. Among them we can list the following requirements: 1) The results obtained from the simulation must be as close as possible to the experimental ones; 2) The sensor should have an optimal number of pins (the number of inputs-outputs); 3) Imposing as few usage restrictions as possible; 4) A simple mode of use. The schematic for the simulation is shown below.

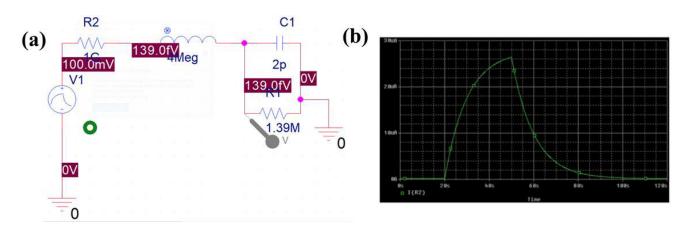


Fig. 14. (a). Scheme for simulation of developed sensor. (b). Simulation of the response to 2 -propanol vapors of the Au/Al₂O₃/ZnO structure.

Following the simulation of the scheme presented in figure 14, the following results were obtained

At the end of each chapter, a summary of the main results obtained is presented, and the conclusions and recommendations show the practical and theoretical value of the research carried out.

GENERAL CONCLUSIONS AND RECOMMENDATIONS

Following the research proposed for the detection of volatile organic compounds, electrolyte vapors from electric batteries and H_2 , different structures were obtained that can detect these compounds. Thus, based on the results obtained, the following general conclusions can be formulated:

- 1. The structures based on Au/Al₂O₃/ZnO obtained by combining the SCS and ALD methods allowed to obtain selective sensors against 2-propanol vapors stable for more than 2 years, where it is demonstrated that the response to 2-propanol remains unchanged [25].
- 2. The Au/Al₂O₃/ZnO structures obtained by combining the SCS and ALD methods, but using different temperatures and durations of the heat treatment allowed to obtain new time-stable sensors that will allow the detection of the components of electric batteries, of LIBs. In this way, selective sensors against $C_3H_6O_2$ vapors were obtained, the highest response being shown for the structure with an Al₂O₃ layer thickness of 10 nm [44].
- 3. The 10 nm thick Au/CuO/Cu₂O structures, which were obtained using heat treatment at 420 °C for 30 minutes over ZnO:Fe, resulting in the Au/CuO/Cu₂O/ZnO:Fe structure are selective to ethanol vapor with the highest response of 325% at operating temperatures of 300 °C 350 °C [13].
- 4. The deposition of the PV polymer state on top of the CuO/Cu₂O/ZnO:Fe structures allowed to achieve a change in selectivity from ethanol vapor to hydrogen gas, as well as a reduced influence of high relative humidity on the sensor response [13].
- 5. Structures obtained by sputtering metallic copper followed by heat treatment in a $\text{CuO/Cu}_2\text{O}$ furnace can detect $\text{LP}(\text{LiPF}_6)$ vapors at low operating temperatures, and by depositing an ultrathin layer of TiO_2 , selective structures against the $\text{C}_4\text{H}_{10}\text{O}_2$ compound have been obtained even and at the concentration of 1 ppm [46].
- 6. Steam/water vapor treatment has been shown to be an efficient method to obtain single ZnO nanowires for H₂ vapor detection at the lowest concentrations with the lowest response time and recovery times [48].
- 7. The development of sensor models will allow to approximate some measurements that can be obtained from gas testing of different structures from different semiconductors.
- 1. It is recommended to use $Au/Al_2O_3/ZnO$ structures with Al_2O_3 layer thickness of 15 nm for the time detection of 2-propanol vapors.

Following the analysis of the obtained results, the following recommendations can be formulated:

- 2. It is recommended to use Al_2O_3/ZnO structures with Al_2O_3 layer thickness of 10 nm for the detection of $C_3H_6O_2$ vapors in the composition of electric batteries.
- 3. For hydrogen detection at high humidity it is recommended to use CuO/Cu₂O/ZnO structures coated with a thin layer of PV polymer.
- 4. It is recommended to use Au/CuO/Cu₂O structures for detecting LiPF₆ vapors, and Au/TiO₂/CuO/Cu₂O structures for detecting the lowest concentrations of $C_4H_{10}O_2$ vapors in the composition of electric batteries.
- 5. It is recommended to use hydrothermally treated ZnO nanowires to rapidly detect the smallest concentrations of hydrogen gas.
 - 6. It is recommended to use PSpice to develop some models for gas sensors.

Bibliography

- 1. CHEN, J., LI, G., HE, Z., An, T. Adsorption and Degradation of Model Volatile Organic Compounds by a Combined Titania–Montmorillonite–Silica Photocatalyst. In: *Journal of Hazardous Materials*. 2011, vol. 190, pp. 416–423. ISSN 03043894.
- 2. WANG, D., YU, H., SHAO, X., YU, H., NIE, L. Direct and Potential Risk Assessment of Exposure to Volatile Organic Compounds for Primary Receptor Associated with Solvent Consumption. In: *Environmental pollution (Barking, Essex: 1987).* 2018, vol. 233, pp. 501–509. ISSN 1873-6424 (Electronic).
- 3. LUPAN, O., POSTICA, V., WOLFF, N., POLONSKYI, O., DUPPEL, V., KAIDAS, V., LAZARI, E., ABABII, N., FAUPEL, F., KIENLE, L., ADELUNG, R. Localized Synthesis of Iron Oxide Nanowires and Fabrication of High Performance Nanosensors Based on a Single Fe₂O₃ Nanowire. In: *Small.* 2017, vol. 13, pp. 1602868. ISSN 16136810.
- 4. U. S. Department of Energy Alternative Fuels Data Center Available online: https://afdc.energy.gov/fuels/.
- 5. SHIMOUCHI, A., NOSE, K., MIZUKAMI, T., CHE, D.-C., SHIRAI, M. Molecular Hydrogen Consumption in the Human Body During the Inhalation of Hydrogen Gas. In Proceedings of the Oxygen Transport to Tissue XXXV; Van Huffel, S., Naulaers, G., Caicedo, A., Bruley, D.F., Harrison, D.K., Eds.; Springer New York: New York, NY, 2013; pp. 315–321.
- 6. MAITY, A., MAJUMDER, S.B. NO₂ Sensing and Selectivity Characteristics of Tungsten Oxide Thin Films. In: *Sensors and Actuators B: Chemical*. 2015, vol. 206, pp. 423–429. ISSN 0925-4005.
- 7. VLACHOS, D.S., SKAFIDAS, P.D., AVARITSIOTIS, J.N. The Effect of Humidity on Tin-Oxide Thick-Film Gas Sensors in the Presence of Reducing and Combustible Gases. In: *Sensors and Actuators B: Chemical.* 1995, vol. 25, pp. 491–494. ISSN 0925-4005.
- 8. MARICHY, C., PINNA, N. Atomic Layer Deposition to Materials for Gas Sensing Applications. In: *Advanced Materials Interfaces*. 2016, vol. 3, pp. 1600335. ISSN 21967350.
- 9. YUE, Q., SHAO, Z., CHANG, S., LI, J. Adsorption of Gas Molecules on Monolayer MoS₂ and Effect of Applied Electric Field. In: *Nanoscale Research Letters*. 2013, vol. 8, pp. 425. ISSN 1556-276X.
- 10. BAI, J., ZHAO, C., GONG, H., WANG, Q., HUANG, B., SUN, G., WANG, Y., ZHOU, J., XIE, E., WANG, F. Debye-Length Controlled Gas Sensing Performances in NiO@ZnO p-n Junctional Core—Shell Nanotubes. In: *Journal of Physics D: Applied Physics*. 2019, vol. 52, pp.

- 285103. ISSN 0022-3727.
- 11. HOPPE, M., ABABII, N., POSTICA, V., LUPAN, O., POLONSKYI, O., SCHÜTT, F., KAPS, S., SUKHODUB, L.F., SONTEA, V., STRUNSKUS, T., FAUPEL, F., ADELUNG, R. (CuO-Cu₂O)/ZnO:Al Heterojunctions for Volatile Organic Compound Detection. In: *Sensors and Actuators B: Chemical.* 2018, vol. 255, pp. 1362–1375. ISSN 09254005.
- 12. ABABII, N., HOPPE, M., SHREE, S., VAHL, A., ULFA, M., PAUPORTÉ, T., VIANA, B., CRETU, V., MAGARIU, N., POSTICA, V., SONTEA, V., TERASA, M.I., POLONSKYI, O., FAUPEL, F., ADELUNG, R., LUPAN, O. Effect of Noble Metal Functionalization and Film Thickness on Sensing Properties of Sprayed TiO₂ Ultra-Thin Films. In: *Sensors and Actuators, A: Physical.* 2019, vol. 293, pp. 242–258. ISSN 09244247.
- 13. SCHRÖDER, S., ABABII, N., LUPAN, O., DREWES, J., MAGARIU, N., KRÜGER, H., STRUNSKUS, T., ADELUNG, R., HANSEN, S., FAUPEL, F. Sensing Performance of CuO/Cu2O/ZnO:Fe Heterostructure Coated with Thermally Stable Ultrathin Hydrophobic PV3D3 Polymer Layer for Battery Application. In: *Materials Today Chemistry*. 2022, vol. 23, pp. 100642. ISSN 24685194.
- 14. LUPAN, O., ABABII, N., SANTOS-CARBALLAL, D., TERASA, M.I., MAGARIU, N., ZAPPA, D., COMINI, E., PAUPORTÉ, T., SIEBERT, L., FAUPEL, F., VAHL, A., HANSEN, S., DE LEEUW, N.H., ADELUNG, R. Tailoring the Selectivity of Ultralow-Power Heterojunction Gas Sensors by Noble Metal Nanoparticle Functionalization. In: *Nano Energy*. 2021, vol. 88, pp. 106241. ISSN 2211-2855.
- 15. LUPAN, O., POSTICA, V., HOPPE, M., WOLFF, N., POLONSKYI, O., PAUPORTÉ, T., VIANA, B., MAJÉRUS, O., KIENLE, L., FAUPEL, F., ADELUNG, R. PdO/PdO₂ Functionalized ZnO: Pd Films for Lower Operating Temperature H₂ Gas Sensing. In: *Nanoscale*. 2018, vol. 10, pp. 14107–14127. ISSN 2040-3364.
- 16. SCHRÖDER, S., ABABII, N., BRÎNZĂ, M., MAGARIU, N., ZIMOCH, L., BODDULURI, M.T., STRUNSKUS, T., ADELUNG, R., FAUPEL, F., LUPAN, O. Tuning the Selectivity of Metal Oxide Gas Sensors with Vapor Phase Deposited Ultrathin Polymer Thin Films. In: *Polymers*. 2023, vol. 15, pp. 524. ISSN 2073-4360.
- 17. MARTINS, L.S., GUIMARÃES, L.F., BOTELHO JUNIOR, A.B., TENÓRIO, J.A.S., ESPINOSA, D.C.R. Electric Car Battery: An Overview on Global Demand, Recycling and Future Approaches towards Sustainability. In: *Journal of Environmental Management*. 2021, vol. 295, pp. 113091. ISSN 0301-4797.
- 18. POSTICA, V., HÖLKEN, I., SCHNEIDER, V., KAIDAS, V., POLONSKYI, O., CRETU, V., TIGINYANU, I., FAUPEL, F., ADELUNG, R., LUPAN, O. Multifunctional Device Based on ZnO:Fe Nanostructured Films with Enhanced UV and Ultra-Fast Ethanol Vapour Sensing. In: *Materials Science in Semiconductor Processing*. 2016, vol. 49, pp. 20–33. ISSN 13698001.
- LUPAN, C., KHALEDIALIDUSTI, R., MISHRA, A.K., POSTICA, V., TERASA, M.-I., MAGARIU, N., PAUPORTÉ, T., VIANA, B., DREWES, J., VAHL, A., FAUPEL, F., ADELUNG, R. Pd-Functionalized ZnO:Eu Columnar Films for Room-Temperature Hydrogen Gas Sensing: A Combined Experimental and Computational Approach. In: ACS Applied Materials & Interfaces. 2020, vol. 12, pp. 24951–24964. ISSN 1944-8244.
- 20. PATOLSKY, F., TIMKO, B.P., ZHENG, G., LIEBER, C.M. Nanowire-Based Nanoelectronic Devices in the Life Sciences. In: *MRS Bulletin*. 2007, vol. 32, pp. 142–149. ISSN 0883-7694.
- 21. PAN, Z.W., DAI, Z.R., WANG, Z.L. Nanobelts of Semiconducting Oxides. In: *Science*. 2001, vol. 291, pp. 1947–1949. ISSN 0036-8075.
- 22. DECREMPS, F., PELLICER-PORRES, J., SAITTA, A.M., CHERVIN, J.-C., POLIAN, A. High-Pressure Raman Spectroscopy Study of Wurtzite ZnO. In: *Physical Review B*. 2002, vol. 65, pp. 092101. ISSN 0163-1829.
- 23. HOPPE, M., LUPAN, O., POSTICA, V., WOLFF, N., DUPPEL, V., KIENLE, L., TIGINYANU, I., ADELUNG, R. ZnAl₂O₄ -Functionalized Zinc Oxide Microstructures for Highly Selective Hydrogen Gas Sensing Applications. In: *physica status solidi (a)*. 2018, vol. 215, pp. 1700772. ISSN 18626300.

- 24. CUSCÓ, R., ALARCÓN-LLADÓ, E., IBÁÑEZ, J., ARTÚS, L., JIMÉNEZ, J., WANG, B., CALLAHAN, M.J. Temperature Dependence of Raman Scattering in ZnO. In: *Physical Review B Condensed Matter and Materials Physics*. 2007, vol. 75, pp. 165202. ISSN 10980121.
- 25. LUPAN, O., SANTOS-CARBALLAL, D., MAGARIU, N., MISHRA, A.K., ABABII, N., KRÜGER, H., WOLFF, N., VAHL, A., BODDULURI, M.T., KOHLMANN, N., KIENLE, L., ADELUNG, R., DE LEEUW, N.H., HANSEN, S. Al₂O₃/ZnO Heterostructure-Based Sensors for Volatile Organic Compounds in Safety Applications. In: *ACS Applied Materials & Interfaces*. 2022, vol. 14, pp. 29331–29344. ISSN 1944-8244.
- 26. KIM, J.-H., MIRZAEI, A., KIM, H.W., KIM, S.S. Variation of Shell Thickness in ZnO-SnO₂ Core-Shell Nanowires for Optimizing Sensing Behaviors to CO, C6H6, and C7H8 Gases. In: *Sensors and Actuators B: Chemical.* 2020, vol. 302, pp. 127150. ISSN 09254005.
- 27. ERNST, M., WALTER, D., FELL, A., LIM, B., WEBER, K. Efficiency Potential of P-Type Al2O3/SiNx Passivated PERC Solar Cells With Locally Laser-Doped Rear Contacts. In: *IEEE Journal of Photovoltaics*. 2016, vol. 6, pp. 624–631. ISSN 2156-3381.
- 28. LEVIN, I., BRANDON, D. Metastable Alumina Polymorphs: Crystal Structures and Transition Sequences. In: *Journal of the American Ceramic Society*. 1998, vol. 81, pp. 1995–2012.
- 29. ZOU, Y., XI, S., BO, T., ZHOU, X., MA, J., YANG, X., DIAO, C., DENG, Y. Mesoporous Amorphous A₁₂O₃/Crystalline WO₃ Heterophase Hybrids for Electrocatalysis and Gas Sensing Applications. In: *Journal of Materials Chemistry A*. 2019, vol. 7, pp. 21874–21883. ISSN 2050-7488.
- 30. ZHU, Y., ZHAO, Y., MA, J., CHENG, X., XIE, J., XU, P., LIU, H., LIU, H., ZHANG, H., WU, M., ELZATAHRY, A.A., ALGHAMDI, A., DENG, Y., ZHAO, D. Mesoporous Tungsten Oxides with Crystalline Framework for Highly Sensitive and Selective Detection of Foodborne Pathogens. In: *Journal of the American Chemical Society*. 2017, vol. 139, pp. 10365–10373. ISSN 0002-7863.
- 31. RAZA, M.H., KAUR, N., COMINI, E., PINNA, N. SnO₂-SiO₂ 1D Core-Shell Nanowires Heterostructures for Selective Hydrogen Sensing. In: *Advanced Materials Interfaces*. 2021, vol. 8, pp. 2100939. ISSN 2196-7350.
- 32. PATIL, D.R., PATIL, L.A., AMALNERKAR, D.P. Ethanol Gas Sensing Properties of Al₂O₃-Doped ZnO Thick Film Resistors. In: *Bulletin of Materials Science*. 2007, vol. 30, pp. 553–559. ISSN 0250-4707.
- 33. KWON, C.H., HONG, H.-K., YUN, D.H., LEE, K., KIM, S.-T., ROH, Y.-H., LEE, B.-H. Thick-Film Zinc-Oxide Gas Sensor for the Control of Lean Air-to-Fuel Ratio in Domestic Combustion Systems. In: *Sensors and Actuators B: Chemical*. 1995, vol. 25, pp. 610–613. ISSN 09254005.
- 34. MATHEW, M., SHINDE, P. V, SAMAL, R., ROUT, C.S. A Review on Mechanisms and Recent Developments in P-n Heterojunctions of 2D Materials for Gas Sensing Applications. In: *Journal of Materials Science*. 2021, vol. 56, pp. 9575–9604. ISSN 0022-2461.
- 35. MISHRA, Y.K., MODI, G., CRETU, V., POSTICA, V., LUPAN, O., REIMER, T., PAULOWICZ, I., HRKAC, V., BENECKE, W., KIENLE, L., ADELUNG, R. Direct Growth of Freestanding ZnO Tetrapod Networks for Multifunctional Applications in Photocatalysis, UV Photodetection, and Gas Sensing. In: *ACS Applied Materials & Interfaces*. 2015, vol. 7, pp. 14303–14316. ISSN 1944-8244.
- 36. LI, P.G., LEI, M., TANG, W.H. Raman and Photoluminescence Properties of α-Al₂O₃ Microcones with Hierarchical and Repetitive Superstructure. In: *Materials Letters*. 2010, vol. 64, pp. 161–163. ISSN 0167577X.
- 37. ZAPPA, D., GALSTYAN, V., KAUR, N., Munasinghe Arachchige, H.M.M., Sisman, O., Comini, E. "Metal Oxide -Based Heterostructures for Gas Sensors"- A Review. In: *Analytica Chimica Acta*. 2018, vol. 1039, pp. 1–23. ISSN 18734324.
- 38. CUTLER, A.H., ANTAL, M.J., JONES, M. Kinetics and Mechanism of the Vapor Phase Pyrolysis of 1,3-Dioxolane in Steam. In: *Journal of Analytical and Applied Pyrolysis*. 1987, vol. 12, pp. 223–242. ISSN 0165-2370.

- 39. CHEN, Y., KANG, Y., ZHAO, Y., WANG, L., LIU, J., LI, Y., LIANG, Z., HE, X., LI, X., TAVAJOHI, N., LI, B. A Review of Lithium-Ion Battery Safety Concerns: The Issues, Strategies, and Testing Standards. In: *Journal of Energy Chemistry*. 2021, vol. 59, pp. 83–99. ISSN 20954956.
- 40. KIM, J.-H., KATOCH, A., KIM, S.S. Optimum Shell Thickness and Underlying Sensing Mechanism in p–n CuO–ZnO Core–Shell Nanowires. In: *Sensors and Actuators B: Chemical*. 2016, vol. 222, pp. 249–256. ISSN 0925-4005.
- 41. MIRZAEI, A., KIM, J.-H., KIM, H.W., KIM, S.S. How Shell Thickness Can Affect the Gas Sensing Properties of Nanostructured Materials: Survey of Literature. In: *Sensors and Actuators B: Chemical*. 2018, vol. 258, pp. 270–294. ISSN 0925-4005.
- 42. LEE, J.-H., KIM, J.-H., KIM, S.S. CuO–TiO2 p–n Core–Shell Nanowires: Sensing Mechanism and p/n Sensing-Type Transition. In: *Applied Surface Science*. 2018, vol. 448, pp. 489–497. ISSN 01694332.
- 43. YAMAZOE, N. New Approaches for Improving Semiconductor Gas Sensors. In: *Sensors and Actuators B: Chemical.* 1991, vol. 5, pp. 7–19. ISSN 0925-4005.
- 44. SANTOS-CARBALLAL, D., LUPAN, O., MAGARIU, N., ABABII, N., KRÜGER, H., BODDULURI, M.T., DE LEEUW, N.H., HANSEN, S., ADELUNG, R. Al₂O₃/ZnO Composite-Based Sensors for Battery Safety Applications: An Experimental and Theoretical Investigation. In: *Nano Energy*. 2023, vol. 109, pp. 108301. ISSN 22112855.
- 45. LUPAN, O., SANTOS-CARBALLAL, D., ABABII, N., MAGARIU, N., HANSEN, S., VAHL, A., ZIMOCH, L., HOPPE, M., PAUPORTÉ, T., GALSTYAN, V., SONTEA, V., CHOW, L., FAUPEL, F., ADELUNG, R., DE LEEUW, N.H., COMINI, E. TiO₂/Cu₂O/CuO Multi-Nanolayers as Sensors for H₂ and Volatile Organic Compounds: An Experimental and Theoretical Investigation. In: *ACS Applied Materials & Interfaces*. 2021, vol. 13, pp. 32363–32380. ISSN 1944-8244.
- 46. LUPAN, O., MAGARIU, N., SANTOS-CARBALLAL, D., ABABII, N., OFFERMANN, J., POOKER, P., HANSEN, S., SIEBERT, L., DE LEEUW, N.H., ADELUNG, R. Development of 2-in-1 Sensors for the Safety Assessment of Lithium-Ion Batteries via Early Detection of Vapors Produced by Electrolyte Solvents. In: *ACS Applied Materials & Interfaces*. 2023, vol. 15, pp. 27340–27356. ISSN 1944-8244.
- 47. CRETU, V., POSTICA, V., MISHRA, A.K., HOPPE, M., TIGINYANU, I., MISHRA, Y.K., CHOW, L., DE LEEUW, N.H., ADELUNG, R., LUPAN, O. Synthesis, Characterization and DFT Studies of Zinc-Doped Copper Oxide Nanocrystals for Gas Sensing Applications. In: *Journal of Materials Chemistry A.* 2016, vol. 4, pp. 6527–6539. ISSN 20507496.
- 48. LUPAN, O., MAGARIU, N., KHALEDIALIDUSTI, R., MISHRA, A.K., HANSEN, S., KRÜGER, H., POSTICA, V., HEINRICH, H., VIANA, B., ONO, L.K., CUENYA, B.R., CHOW, L., ADELUNG, R., PAUPORTÉ, T. Comparison of Thermal Annealing versus Hydrothermal Treatment Effects on the Detection Performances of ZnO Nanowires. In: *ACS Applied Materials and Interfaces*. 2021, vol. 13, pp. 10537–10552. ISSN 19448252.

LIST OF THE AUTHOR'S PUBLICATIONS ON THE SUBJECT OF THE Ph.D. THESIS Articles in international journals listed ISI and SCOPUS.

- 1. SANTOS-CARBALLAL, D., LUPAN, O., **MAGARIU, N.,** KRÜGER H., ABABII, N., BODDULURI, M. T., LEEUW N. D., HANSEN, S., ADELUNG R. Al₂O₃/ZnO Composite-Based Sensors for Battery Safety Applications: An Experimental and Theoretical Investigation, În: *NanoEnergy*, Volume 109, May 2023, 108301 ISSN 22112855, (**Impact Factor: 19.069**)
- LUPAN, O., SANTOS-CARBALLAL, D., MAGARIU, N., MISHRA, A.K., ABABII, N., KRÜGER, H., WOLFF, N., VAHL, A., BODDULURI, M.T., KOHLMANN, N., ADELUNG, R., LEEUW, N. D., HANSEN, S. Al₂O₃/ZnO Heterostructure-Based Sensors for Volatile Organic Compounds in Safety Applications. În: ACS Appl. Mater. Interfaces 2022, 14, pp. 29331–29344, ISSN 1944-8244. (Impact factor: 10.3).
- 3. LUPAN, O., **MAGARIU, N.**, KHALEDIALIDUSTI, R., MISHRA, A.K., HANSEN, S., KRÜGER, H., POSTICA, V., HEINRICH, H., VIANA, B., ONO, L.K., CUENYA,B. R., CHOW, L., ADELUNG, R., PAUPORTÉ, T. Comparison of Thermal Annealing versus Hydrothermal Treatment Effects on the Detection Performances of ZnO Nanowires. În: *ACS Appl. Mater. Interfaces* 2021, 13, pp. 10537–10552, ISSN 19448252 (**Impact factor: 10.3**).
- 4. SCHRÖDER, S., ABABII, N., LUPAN, O., DREWES, J., **MAGARIU, N.**, KRÜGER, H., STRUNSKUS, T., ADELUNG, R., HANSEN, S., FAUPEL, F. Sensing Performance of CuO/Cu₂O/ZnO:Fe Heterostructure Coated with Thermally Stable Ultrathin Hydrophobic PV3D3 Polymer Layer for Battery Application. În: *Mater. Today Chem.* 2022, 23, pp. 100642, ISSN 24685194. (**Impact factor: 7.613**).
- 5. LUPAN, O., KRÜGER, H., SIEBERT, L., ABABII, N., KOHLMANN, N.S, BUZDUGAN, A., BODDULURI, M. T., **MAGARIU**, **N.**, TERASA, M.-I., STRUNSKUS, T., KIENLE, L., ADELUNG R., HANSEN S. Additive manufacturing as a means of gas sensor development for battery health monitoring, *Chemosensors* 2021, 9(9), pp.252; ISSN 2227-9040 (**Impact Factor: 4.229**)
- LUPAN, O., MAGARIU, N., SANTOS-CARBALLAL, D., ABABII, N., OFFERMANN, J., POOKER, P., HANSEN, S., SIEBERT, L., DE LEEUW, N.H., ADELUNG, R. Development of 2-in-1 Sensors for the Safety Assessment of Lithium-Ion Batteries via Early Detection of Vapors Produced by Electrolyte Solvents. In: ACS Appl. Mater. Interfaces 2023, 15, pp. 27340–27356, ISSN 1944-8244 (Impact factor: 10.3)

In journals from the National Register of profile journals, indicating the category:

7. SCHRÖDER, S., **MAGARIU**, N., STRUNSKUS, T., ABABII N., LUPAN, O., FAUPEL, F. New Vapor Deposited Dielectric Polymer Thin Films For Electronic Applications, În: *Journal of Engineering Science* Vol. XXIX (3) 2022, pp. 34-44 ISNN 2587-3482;

Articles in the works of scientific manifestations included in the Web of Science and SCOPUS databases:

- 8. **MAGARIU, N.** Effects of Heat Treatment on Palladium-Doped Zinc Oxide on Sensory Selectivity. În: 4th International Conference on Nanotechnologies and Biomedical Engineering, 2019 p.259-262 ISBN 978-9975-45-588-6;
- 9. MAGARIU, N., ABABII, N., ZADOROJNEAC, T., KRÜGER, H., BODDULURI, M. T., PAUPORTÉ, T., ADELUNG, R., HANSEN, S., LUPAN O. Semiconducting Oxide-Based Microand Nano-Sensors for Environmental and Biomedical Monitoring, În *IEEE 11th International Conference Nanomaterials: Applications & Properties (NAP)*, 05-11 September 2021, ISBN 978-1-6654-3907-7, pp.1-4;
- LUPAN, O., MAGARIU, N., KRÜGER, H., SEREACOV, A., ABABII, N., RAILEAN, S.,I ZIMOCH, L., ADELUNG, R., HANSEN, S. Nano-Heterostructured Materials Based Sensors for Safety and Biomedical Applications În *IEEE 12th International Conference "Nanomaterials: Applications & Properties" (IEEE NAP-2022)*, Krakow, Poland, Sep. 11-16, 2022, ISBN 978-1-6654-8982-9, pp.1-4;

Articles in the works of scientific events included in other databases accepted by ANACEC:

11. **MAGARIU**, N., PAUPORTÉ, T., LUPAN, O., TiO₂/ZnO columnar heterostructures În: *International Conference on Electronics, Communications and Computing*, October 23–26, 2019, Chisinau, Moldova, pp. 66, ISBN 978-9975-108-84-3.

Articles in the works of scientific events included in the Register of materials published on the basis of organized scientific events in the Republic of Moldova:

- 12. **MAGARIU, N.**, SEREACOV, A., ULFA, M., Efectele formării nano-heterojoncțiunilor non-planare a oxizilor de titan și zinc asupra selectivității senzoriale. În: *Conferința Tehnico-științifică A Studenților, Masteranzilor și Doctoranzilor* 26-29 martie 2019 ISBN 978-9975-45-588-6 pp.364-368;
- 13. **MAGARIU, N.**, SEREACOV, A., BODDULURI, M. T., GAPEEVA, A. Al2O3/ZnO Non-Planar Heterostructures For UV Radiation Sensor Applications, În: *Conferința Studenților Masteranzilor si Doctoranzilor* UTM, 1-3 aprilie 2020. ISBN 978-9975-45-633-3, pp. 277-280;
- 14. ZADOROJNEAC T., ABABII N., **MAGARIU** N., Sensing Studies of Copper Oxide-Zinc Oxide Heterojunctions to Volatile Organic Compounds, În: *Conferința Studendilor Masteranzilor si Doctoranzilor UTM*, 1-3 aprilie 2020 ISBN 978-9975-45-633-3, pp. 293-296;
- 15. ZADOROJNEAC, T., **MAGARIU, N.** Cercetarea structurilor pe bază de oxizi semiconductori pentru monitorizarea mediului În *Conferința tehnico-științifică a Studenților, Masteranzilor și Doctoranzilor*, 23-25 martie 2021 ISBN: 978-9975-45-700-2, pp. 315-318
- 16. **MAGARIU, N.**, ABABII, N., POSTICA, V., BODDULURI, M.T., LUPAN, O., ADELUNG R., HANSEN S. Al₂O₃/CuO non-planar heterostructures for VOCs vapors detection În *The 11th International Conference on Electronics, Communications and Computing*, 21-22 octomber 2021, ISBN: 978-9975-45-776-7, pp. 97-100;
- 17. SCHRÖDER, S., **MAGARIU**, N., STRUNSKUS, T., ABABII N., LUPAN, O., FAUPEL, F New Vapor Deposited Dielectric Polymer Thin Films for Electronic Applications *În The 11th International Conference on Electronics, Communications and Computing*, 21-22 octomber 2021, ISBN: 978-9975-45-776-7, pp. 94-96;

Patents and other intellectual property objects (IPO):

18. LUPAN, O., **MAGARIU, N.**, TROFIM, V. Procedeu de obținere a senzorului de n-Butanol pe baza heterojoncțiunii ZnO-Al₂O₃ Hotărâre pozitivă nr.10155 din 04.11.2022.

ADNOTARE

MAGARIU Nicolae, "Proprietățile fizico-chimice și modelele senzorilor în baza semiconductorilor oxidici nanometrici", teză de doctor în științe inginerești, Chișinău, 2023

Structura tezei: Teza este scrisă în limba română și constă din introducere, 4 capitole, concluzii generale și recomandări, bibliografie din 421 de titluri, 118 pagini text de bază, 57 figuri și 4 tabele. Rezultatele obținute au fost publicate în 35 de lucrări științifice dintre care 18 lucrări sunt la tema tezei, inclusiv: 1 brevet de invenție; 6 articole recenzate în reviste cotate ISI și SCOPUS (dintre care unul cu Factor de Impact 19.069 și trei cu Factor de Impact: 10.3); 1 articol în reviste din Registrul Național al revistelor de profil, JES; 10 lucrări prezentate, recenzate și publicate la Conferințe Naționale și Internaționale.

Cuvinte-cheie: oxid de zinc, oxid de aluminiu, oxid de cupru, nanotehnologii, structuri, electroliți, senzori de gaze, baterii, semiconductori.

Scopul lucrării: constă în obținerea structurilor Au/Al₂O₃/ZnO, Au/CuO/Cu₂O/ZnO:Fe Au/CuO/Cu₂O și Au/TiO₂/CuO/Cu₂O prin metode și tehnologii cost-eficiente; identificarea structurilor și a nanofirelor cu sensibilitate și selectivitate la gaze (H₂) și compuși organici volatili (COV) (2-propanol și etanol), testați comparativ și la alte gaze din categoria COV; obținerea structurilor senzor stabili la umiditatea relativă; detectarea compușilor din componența bateriilor electrice; elaborarea unor modele a senzorilor pe baza structurilor semiconductoare.

Obiectivele cercetării: cercetarea proprietăților fizico-chimice, inclusiv senzoriale, ale structurilor în bază de: (i) Au/Al₂O₃/ZnO cu diferite grosimi ale oxidului de aluminiu; (ii) Au/CuO/Cu₂O/ZnO:Fe și cu depunerea polimerului PV; (iii) Au/TiO₂/CuO/Cu₂O cu diferite grosimi ale oxidului de cupru; (iv) tratamentul în vapori a nanofirelor de ZnO; (v) propunerea unui model de simulare a senzorilor.

Noutatea și originalitatea științifică: asigurarea stabilității caracteristicilor pe termen lung, reglarea sensibilității selective, precum și îmbunătățirea răspunsului față de compușii organici volatili (COV), H₂ și compușii din componența bateriilor electrice a structurilor Au/Al₂O₃/ZnO, Au/CuO/Cu₂O/ZnO:Fe, Au/TiO₂/CuO/Cu₂O și a nanofirelor de ZnO. Cu ajutorul echipamentelor moderne au fost studiate proprietățile morfologice, structurale, vibraționale: XRD, SEM, Raman, HRTEM, TEM, SAED, EDX și XPS pentru demonstrarea calității și caracteristicilor fizico-chimice ale structurilor obținute. Pentru a simula interacțiunea moleculelor de gaz cu suprafața structurilor studiate au fost efectuate calculele teoriei DFT, ce permite de a simula/modela mecanismele de detectare a gazului ce au loc la suprafața structurilor elaborate.

Problema științifică și de cercetare soluționată constă în obținerea structurilor și nanofirelor sensibile și selectivitate la gaze: (H_2), compuși organici volatili (COV: 2-propanol și etanol) și compușiilor din componența bateriilor electrice ($C_3H_6O_2$, $C_4H_{10}O_2$ și LiPF₆) stabile în timp și la umiditatea relativă înaltă.

Semnificația teoretică și valoarea aplicativă a lucrării are ca scop de a propune și elabora mecanismele fizico-chimice de detectare a gazelor, a COV și a compușilor din componența bateriilor electrice de către structurile obținute pe bază de Au/Al₂O₃/ZnO, Au/CuO/Cu₂O/ZnO:Fe, Au/TiO₂/CuO/Cu₂O și pe baza nanofirelor de ZnO tratate hidrotermal, precum și exemplificarea aplicațiilor pentru detectarea gazelor și a diferitor vapori de COV (2-propanol și etanol) care sunt stabile în timp și imune/stabile la umidități înalte. Mecanismele de detectare propuse au fost susținute de calculele teoriei funcționale și simulările DFT, ce permit de a simula procesele de interacțiune a gazelor sau vaporilor COV la suprafața structurilor elaborate din semiconductori oxidici nanometrici.

Implementarea rezultatelor științifice. Rezultatele științifice obținute au fost utilizate parțial în procesul educativ, la elaborarea tezelor de licență și masterat la departamentul MIB, din cadrul UTM. Apoi în baza rezultatelor științifice elaborate a fost obținut un act de implementare a cercetărilor inovaționale la Facultatea CIM, UTM, precum și un brevet de invenție.

ABSTRACT

MAGARIU Nicolae, "Physico-chemical properties and models of sensors based on nanoscale oxide semiconductors", the scientific degree of Doctor in Engineering Sciences, Chisinau, 2023

Structure of the thesis: The thesis is written in Romanian language and consists of an introduction, 4 chapters, general conclusions and recommendations, a bibliography of 421 titles, 118 pages of basic text, 57 figures and 4 tables. The obtained results were published in 35 scientific papers, 18 of which are on the topic of the thesis, including: 1 invention patent; 6 peer-reviewed articles in ISI and SCOPUS rated journals (one of which with Impact Factor 19.069 and three of which with Impact Factor: 10.3); 1 article in journal from the National Register of professional journals, JES; 10 publications were presented, reviewed and published at National and International Conferences.

Key words: zinc oxide, aluminum oxide, copper oxide, nanotechnologies, structures, electrolytes, gas sensors, batteries, semiconductors.

The aim of the work: consists in obtaining layered structures Au/Al₂O₃/ZnO, Au/CuO/Cu₂O/ZnO:Fe Au/CuO/Cu₂O and Au/TiO₂/CuO/Cu₂O, through cost-effective methods and technologies; identification of structures and nanowires with sensitivity and selectivity to gases (H₂) and volatile organic compounds (VOCs) (2-propanol and ethanol); obtaining sensor structures stable at relative humidity; detection of compounds in electric batteries.

Research objectives: research on the physico-chemical properties, including sensory, of heterostructures based on: (i) Au/Al₂O₃/ZnO structures with different thicknesses of aluminum oxide; (ii) Au/CuO/Cu₂O/ZnO:Fe and with PV polymer deposition; (iii) Au/TiO₂/CuO/Cu₂O with different copper oxide thicknesses; (iv) hydrothermal treatment in water vapor of ZnO nanowires; (v) proposing a sensor simulation model.

Scientific novelty and originality: ensuring the long-term stability of the characteristics and adjusting the selective sensitivity, as well as improving the response to volatile organic compounds (VOCs), H₂ and compounds in the composition of electrical batteries of layered structures Au/Al₂O₃/ZnO, Au/CuO/Cu₂O/ZnO:Fe, Au/TiO₂/CuO/Cu₂O and hydrothermally treated ZnO nanowires. Using the modern equipment were studied the morphological, structural, chemical and vibrational properties: by using XRD, SEM, Raman, HRTEM, TEM, SAED, EDX and XPS to demonstrate the quality and physico-chemical characteristics of the obtained structures oxide semiconductors. In order to simulate the interaction of gas molecules with the surface of the studied structures, the calculations of the DFT theory were chosen, which allows to simulate/model the gas detection mechanisms that take place on the surface of the structures.

The scientific and research problem solved consists in obtaining sensitive oxide semiconductor-based structures and nanowires and selectivity to gases: (H_2) , volatile organic compounds (VOC: 2-propanol, and ethanol) and compounds from the composition of electrical batteries $(C_3H_6O_2, C_4H_{10}O_2$ and LiPF₆) stable over time and at high relative humidity.

The theoretical significance and applied value of the work consist in the proposed physicochemical characteristics and mechanisms for the detection of gases, VOCs and compounds from the composition electrical batteries by the structures obtained on $Au/Al_2O_3/ZnO$, Au/CuO/Cu₂O/ZnO:Fe, Au/TiO₂/CuO/Cu₂O and based on hydrothermally treated ZnO nanowires, as well as exemplifying applications for sensing gases and various VOC vapors (2-propanol and ethanol), that are highly stable over time and to high humidities. The proposed detection mechanisms were supported by functional theory calculations and DFT simulations, which allow simulating the interaction processes of VOC gases or vapors on the surface of the structures made from developed nanometric oxide semiconductors.

The scientific results The obtained scientific results were partially used in the educational process, in the elaboration of bachelor's and master's theses at the MIB department, FCIM within the UTM. Then, based on the scientific results obtained, an invention patent was obtained and an act of implementation of innovative research at the Faculty of CIM, UTM.

АННОТАЦИЯ

МАГАРИУ Николае, "Физико-химические свойства и модели сенсоров на основе наноразмерных оксидных полупроводников ", Кандидатская диссертация по техническим наукам, Кишинев, 2023

Структура диссертации: Диссертация написана на румынском языке и состоит из введения, 4 глав, общих выводов и рекомендаций, библиографии из 421 найменований, 118 страниц, 57 рисунков и 4 таблицы. Результаты опубликованы в 35 научных статьях, из них 18 научных работах по теме диссертации, в том числе: 1 патент на изобретение; 6 статьи в рецензируемых журналах ISI и SCOPUS (один из которых с импакт-фактором 19.069; три из которых с импакт-фактором 10.3); 1 статья в журналах из Национального реестра профильных журналов, JES; 10 докладов представлены, рассмотрены и опубликованы на национальных и международных конференциях.

Ключевые слова: оксид цинка, оксид алюминия, оксид меди, нанотехнологии, структуры, электролиты, газовые сенсоры, аккумуляторы, полупроводники.

Цель работы: заключается в получении структур $Au/Al_2O_3/ZnO$, $Au/CuO/Cu_2O/ZnO$: Fe, $Au/CuO/Cu_2O$ и $Au/TiO_2/CuO/Cu_2O$ с помощью экономичных методов и технологий; идентификация чувствительности и селективности к газам (H_2) и летучим органическим соединениям (JOC) (2-пропанол и этанол); получение сенсорных наноструктур, устойчивых к относительной влажности; обнаружение соединений в электрических батареях с помощью полупроводниковых оксидных структур.

Задачи исследования: исследование физико-химических свойств, в том числе сенсорных, структур на основе: (i) $Au/Al_2O_3/ZnO$ с различной толщиной оксида алюминия; (ii) $Au/CuO/Cu_2O/ZnO$: Fe и с осаждением полимера; (iii) $Au/TiO_2/CuO/Cu_2O$ с различной толщиной оксида меди; (iv) обработка паром нанонитей ZnO для наносенсора; (v) предложение модели датчика.

Научная новизна и оригинальность: повышение долговременной стабильности за счет улучшения характеристик, регулирование селективной чувствительности, а также улучшение отклика на летучие органические соединения (ЛОС), H₂ и соединениях в составе электрических батарей гетероструктуры Au/Al₂O₃/ZnO, Au/CuO/Cu₂O/ZnO:Fe, Au/TiO₂/CuO/Cu₂O и нанонитей ZnO. С помощью современного оборудования были изучены морфологические, структурные и вибрационные свойства: XRD, SEM, Raman, HRTEM, TEM, SAED, EDX и XPS для определения качества и физико-химических характеристик полученных структур. Для моделирования взаимодействия молекул газа с поверхностью исследуемых структур были выбраны расчеты по теории функционала электронной плотности DFT, позволяющей моделировать механизмы обнаружения газа, происходящие на поверхности структур разработаные из нанометрических оксидов полупроводников.

Решаемая научно-исследовательская задача заключается в получении чувствительных структур и нанонитей и их селективности по отношению к газам: (H_2) , летучим органическим соединениям (ЛОС: 2-пропанол и этанол) и соединениям из состава электрических батарей $(C_3H_6O_2,\ C_4H_{10}O_2\ u\ LiPF_6)$ которые стабильны во времени и при высокой относительной влажности.

Теоретическая значимость и прикладная ценность работы заключаются в том, чтобы предложить и разработать физико-химические механизмы обнаружения газов, ЛОС и соединений из состава электрических батарей с помощю структур, полученными на основе Au/Al₂O₃/ZnO, Au/CuO/Cu₂O/ZnO:Fe, Au/TiO₂/CuO/Cu₂O и на основе гидротермальнообработанных нанонитей ZnO, а также примеры применения для измерения газов и различных паров ЛОС (2-пропанола и этанола), которые стабильны во времени и не чувствительны к высокой влажности. Предложенные механизмы обнаружения были подкреплены расчетами функциональной теории и моделированием DFT, которые позволяют моделировать процессы взаимодействия газов или паров ЛОС на поверхности структур.

Внедрение научных результатов. Полученные научные результаты частично использовались в учебном процессе, при разработке бакалаврских и магистерских диссертаций на департаменте МБИ, в рамках ТУМ. Затем на основе полученных научных результатов был получен патент на изобретение и акт о проведении инновационных исследований на факультете ЦИМ, ТУМ.

MAGARIU NICOLAE

PHYSICO-CHEMICAL PROPERTIES AND MODELS OF SENSOR BASED ON NANOSCALE OXIDE SEMICONDUCTORS

233.01 NANO-MICROELECTRONICS AND OPTOELECTRONICS

Summary of the doctoral thesis in engineering sciences

Approved for printing: 27.11.2023 Offset paper. RISO Typing

Print sheets 2,25

Paper size 60×84 1/16 Circulation 40 ex.

Order no. 121

TUM, MD 2004, mun. Chisinau, bd. Stefan cel Mare si Sfant, no. 168. "TEHNICA-UTM" Publishing House MD-2045, Chisinau mun., 9/9 Studentilor street